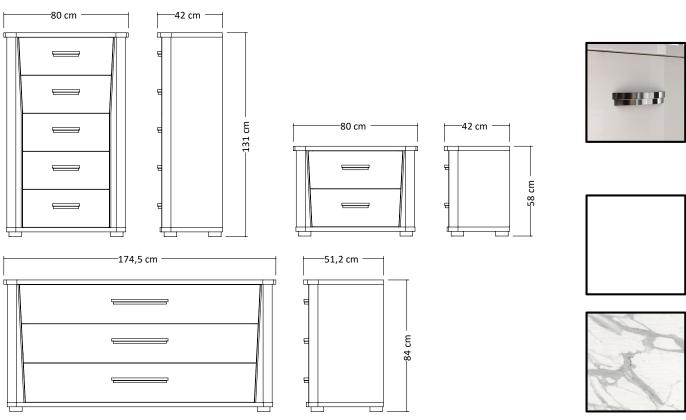


Bedroom Mod. **ANNA**

NIGHT TABLE, DRESSER, CHEST OF DRAWERS



Тор	28mm thick, engineered wood panel covered with low-pressure laminate (LPL) White Marble color finish, high gloss acrylic lacquer. 1mm thick, ABS edges
Bottom	28mm thick, engineered wood panel covered with low-pressure laminate (LPL) White color finish. 1mm thick, ABS edges
Side panels	 18mm thick, engineered wood panel covered with low-pressure laminate (LPL) White Marble color finish, high gloss acrylic lacquer. 1mm thick, ABS edges ABS strip 2x8mm. Black chrome color
Back panel	3mm thick, double-sided laminated MDF
Drawers	 Front: 18mm thick, engineered wood panel covered with low-pressure laminate (LPL) White color finish, high gloss acrylic lacquer. 1mm thick, ABS edges Inside: 12mm thick, engineered wood panel covered with low-pressure laminate (LPL) Textured finish. Folding system Bottom: 4mm thick, double-sided laminated MDF Metal sliding guides with soft and motion closing system
Handles	Metal, Black Chrome color
Feet	Fiberglass ABS. Black Chrome color. H.30mm

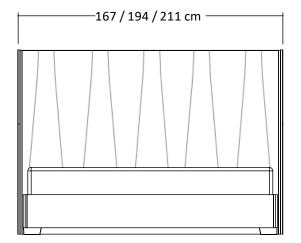
Cleaning:

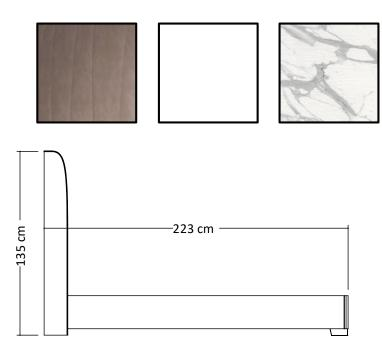
- Please use a damp cloth and mild liquid detergent.
- Do not use abrasive sponges that can flatten. the surfaces. Please use a soft cloth.
- Do not use powder detergent or abrasive products, bleach or highly chlorinated substances, acids and strong bases.



Bedroom Mod. **ANNA**

BED QS/180/KS





Siderails / Footboard	28mm thick, engineered wood panel covered with low-pressure laminate (LPL) White Marble color finish, high gloss acrylic lacquer. 1mm thick, ABS edges
Headboard	 Lateral: - 28mm thick, engineered wood panel covered with low-pressure laminate (LPL) White Marble color finish, high gloss acrylic lacquer. 1mm thick, ABS edges - ABS profile 18x4H mm. Black chrome color Back panels: 28mm thick, engineered wood panel covered with low-pressure laminate (LPL) White color finish. 1mm thick, ABS edges Upholstery: Fire resistant Simil-Leather and foam. Color reference: Grey Brooklyn LED Light system
Corner	Mdf round chromed corner
Feet	Fiberglass ABS. Black chrome color. H. 50mm
Led Lights	Bi-zone rh-lh LED dimmable system. Light color: White 4200K

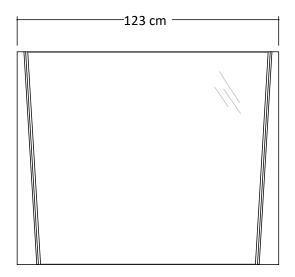
Cleaning:

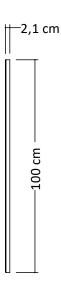
- Please use a damp cloth and mild liquid detergent.
- Do not use abrasive sponges that can flatten. the surfaces. Please use a soft cloth.
- Do not use powder detergent or abrasive products, bleach or highly chlorinated substances, acids and strong bases.

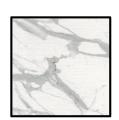


Bedroom Mod. **ANNA**

MIRROR







Panel	 18mm thick, engineered wood panel covered with low-pressure laminate (LPL) White Marble color finish, high gloss acrylic lacquer. 1mm thick, ABS edges ABS strip 2x8mm. Black chrome color
Mirror	3mm thick

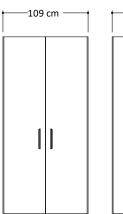
Cleaning:

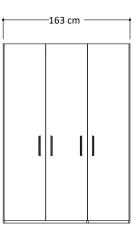
- · Please use a damp cloth and mild liquid detergent.
- Do not use abrasive sponges that can flatten. the surfaces. Please use a soft cloth.
- Do not use powder detergent or abrasive products, bleach or highly chlorinated substances, acids and strong bases.

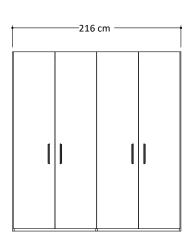


Bedroom Mod. **ANNA**

WARDROBES

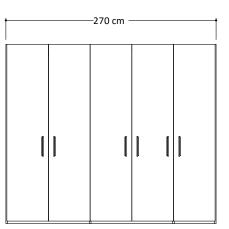














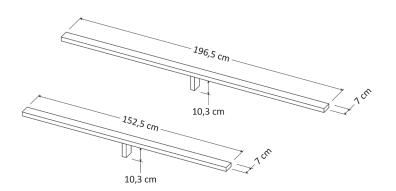


Тор	22mm thick, engineered wood panel covered with low-pressure laminate (LPL) White color finish. 1mm thick, ABS edges
Bottom	22mm thick, engineered wood panel covered with low-pressure laminate (LPL) White color finish. 1mm thick, ABS edges
Sides Panels	22mm thick, engineered wood panel covered with low-pressure laminate (LPL) White color finish, high gloss acrylic lacquer. 1mm thick, ABS edges
Divisions	22mm thick, engineered wood panel covered with low-pressure laminate (LPL) White color finish. 1mm thick, ABS edges
Shelves	28mm thick, engineered wood panel covered with low-pressure laminate (LPL) White color finish. 1mm thick, ABS edges
Doors	18mm thick, engineered wood panel covered with low-pressure laminate (LPL) White color finish, high gloss acrylic lacquer. 1mm thick, ABS edges
Mirror for doors	3mm thick
Back Panel	4mm thick, double-sided laminated MDF
Handles	Metal, Black Chrome color
Hinges	Metal, soft closing mechanism. Metal screw covers
Feet	Hi-Tech hidden feet, adjustable from inside of the wardrobe



Bedroom Mod. **ANNA**

BED CROSSBARS (Optional)





Material

30mm thick, raw spruce wood



Bedroom Mod. **ANNA**

Our furniture is made in compliance with the following regulations:

UNI EN 14749

The standard specifies the safety requirements and test methods for the structures of all types of domestic, kitchen and bathroom storage furniture and their components.

ASTM F2057-19

Standard Safety Specification for Clothing Storage Units

This safety specification is intended to reduce injuries and deaths of children from hazards associated with tip over of clothing storage units, it covers chests, drawer chests, chests of drawers, dressers, and bureaus only.

The procedures for stability testing of the drawer are presented in details. During the test, the unit shall not tip over or be supported only by an opened drawer, opened door, or opened or unopened flap.

WARNING



Children have died from furniture tipover. To reduce the risk of furniture tipover:

- ALWAYS install tipover restraint provided.
- NEVER put a TV on this product.
- NEVER allow children to stand, climb or hang on drawers, doors, or shelves.



- NEVER open more than one drawer at a time.
- Place heaviest items in the lowest drawers.

This is a permanent label.

Do not remove!